

Media Release

HINDALCO REPORTS STELLAR CONSOLIDATED Q1 FY22 RESULTS

Novelis and Aluminium India Business drive highest-ever quarterly net profits

Key Highlights of Q1 FY22

- All-time high Consolidated EBITDA at ₹6,790 crore, up 188% YoY and 16% QoQ
- All-time high Consolidated PAT at ₹2,787 crore, up 493% YoY and 45% QoQ
- All-time high Novelis quarterly Adjusted EBITDA at \$555* million, up 119% YoY and 10% QoQ
- Novelis quarterly Adjusted EBITDA per ton at \$570*, up 75% YoY and 11% QoQ
- Novelis Net Income from continuing operations at \$303* million, up 597% YoY and 1082%
 QoQ
- All-time high quarterly India Business EBITDA at ₹2,513 crore, up 121% YoY; 32% increase sequentially
- All-time high quarterly India Business PAT at ₹1,037 crore, up 1135% YoY; 59% increase sequentially
- All-time high quarterly Aluminium India EBITDA at ₹2,352 crore, up 142% YoY and 29% QoQ; EBITDA margins of 37.5%, highest in last 13 years
- Consolidated Net Debt to EBITDA improved further to 2.36x as of June 30, 2021 vs the peak of 3.83x as of June 30, 2020
- S&P Global Ratings raised its issuer credit rating on Novelis to 'BB' from 'BB-'
- Credit Rating upgraded by CRISIL from 'AA' to 'AA+' with 'Stable' outlook for Hindalco bonds

MUMBAI, August 06, 2021

Hindalco Industries Limited, the Aditya Birla Group metals flagship, delivered stellar results in Q1 FY22 recording its highest-ever quarterly net profits.

The Company's consolidated PAT was at ₹2,787 crore, which is a noteworthy increase of nearly 500% YoY. The results were driven by a strong performance by Novelis and India Business, supported by favorable macros, strategic product mix, and stability in operations. Novelis reported an all-time high quarterly EBITDA, as a result of upswing in demand for innovative and sustainable aluminium products and an outstanding operational performance.

^{*}As per US GAAP



Table: Consolidated Financial Highlights for the Quarter ended June 30, 2021

(₹ Crore)

Particulars	Q1 FY21	Q4 FY21	Q1 FY22
Revenue from Operations	25,283	40,507	41,358
Earning Before Interest, Tax, Depreciation & Amortisation (EBITDA)			
Novelis*	1,919	3,705	4,090
Aluminium	973	1,820	2,352
Copper	66	322	261
All Other Segments	1	13	(6)
Business Segment EBITDA	2,959	5,860	6,697
Unallocable Income/ (Expense) - (Net) & GAAP Adjustments	(600)	(15)	93
EBITDA	2,359	5,845	6,790
Finance Costs	992	903	820
PBDT	1,367	4,942	5,970
Depreciation & Amortisation (including impairment)	1,551	1,722	1,649
Share in Profit/ (Loss) in Equity Accounted Investments (Net of Tax)	3	-	2
Profit before Exceptional Items and Tax	(181)	3,220	4,323
Exceptional Income/ (Expenses) (Net)#	(419)	34	230
Profit Before Tax (After Exceptional Item)	(600)	3,254	4,553
Тах	(31)	1,309	1,299
Profit/ (Loss) from Continuing Operations	(569)	1,945	3,254
Profit/ (Loss) from Discontinued Operations	(140)	(17)	(467)
Profit/ (Loss) After Tax	(709)	1,928	2,787

^{*}As per US GAAP

Commenting on the results, Mr. Satish Pai, Managing Director, Hindalco Industries Ltd., said, "This quarter we delivered record-breaking financial results despite the impact of the Covid second wave. Our robust financial performance, accelerated pace of deleveraging and the increasing strength of our balance sheet has been recognised by the market and is reflected in credit rating upgrades for both Novelis and Hindalco.

The improvement is visible across all our business segments where we are seeing strong demand, plants running at capacity, and better margins. We continue to keep employees protected and derisk plant facilities by taking all Covid-appropriate measures. We have started FY22 at a strong pace and we are confident that our resilience against market swings will support us in continuing to deliver our best. More importantly, we believe our focus on setting and achieving carbon neutrality and other ESG goals will keep Hindalco in the leadership position as the world's most sustainable aluminium value-added player."

[#] Exceptional Income / (Expenses) for Q1FY22, exclude ₹346 crore (net of litigation cost of ₹9 crore) which represents the principal portion on PIS and COFINS related tax credit income as it is included in the Novelis segment result.



Business Segment Performance in Q1 FY22 (vs Q1 FY21)

Novelis

Novelis recorded its best-ever quarterly Adjusted EBITDA of \$555 million (vs \$253 million), up 119% YoY, on the back of higher volumes, favourable product mix and metal benefits, and a \$47 million gain related to a favourable decision in a Brazilian tax litigation.

Novelis achieved an Adjusted EBITDA per ton of \$570 in Q1 FY22, compared to \$327 in the prior year, an increase of 75% YoY. Excluding the non-recurring tax litigation benefit, Adjusted EBITDA per ton equates to \$522 in the first guarter of FY22.

Novelis' Net Income (excluding tax-effected special items) was \$260 million, up 1082% YoY, driven by higher Adjusted EBITDA. Revenue was \$3.9 billion (vs \$2.4 billion), up 59% YoY, due to higher shipments, global aluminium prices and market premiums. Total shipments of flat rolled products (FRPs) were at 973 Kt (vs 774 Kt), up 26% YoY, with strong demand across end-product markets particularly beverage packaging and specialty products, partially offset by some headwinds in the automotive industry on account of the semiconductor chip shortage.

Aluminium India

EBITDA was at an all-time high of ₹2,352 crore in Q1 FY22, compared with ₹973 crore for Q1 FY21, an increase of 142% YoY, primarily due to favourable macros, improved product mix and better operational efficiencies. EBITDA margins reached a 13-year high of 37.5% and continue to be among the best in the industry. Revenue was ₹6,267 crore in Q1 FY22 vs ₹4,436 crore in the prior year period. Aluminium India Business recorded metal production of 319 Kt vs 291 Kt in the corresponding period. Aluminium metal sales were flat YoY at 303 Kt. Aluminium VAP (excluding wire rods) sales volumes were at 82 Kt (vs 35 Kt), up 137% YoY, driven by a sharp recovery in the domestic market. VAP sales, as a percentage of total metal sales, were 27% this quarter vs 11% in the same quarter last year, in line with market recovery.

Copper

Successful ramp-up of Smelter-3, post shutdown in Q1 FY22. Copper Cathode production was at 63 Kt in Q1 FY22 (vs 41 Kt in Q1 FY21), higher by 52% YoY. While overall copper metal sales were at 80 Kt (vs 58 Kt in Q1 FY21), Copper Continuous Cast Rod (CCR) sales in Q1 FY21 were up 50%, at 46 Kt (vs 31 Kt in Q1 FY21), driven by market recovery. EBITDA for the Business stood at ₹261 crore compared to ₹66 crore in Q1 FY21, up 295% YoY. Revenue from the Copper Business was ₹7,094 crore this quarter, up 134% YoY, primarily due to higher global prices of copper.



Consolidated Results

Hindalco reported another best-ever quarterly financial performance in Q1 FY22 with EBITDA at ₹6,790 crore (vs ₹2,359 crore), up 188% YoY. The record results were driven by an outstanding performance by Novelis as well as India business, supported by a sharp recovery in all relevant markets, and improved macros. Consolidated Revenue for the first quarter stood at ₹41,358 crore (vs ₹25,283 crore), up 64% YoY. Consolidated PAT in Q1 FY22 was ₹2,787 crore, compared to a loss of ₹(709) crore in Q1 FY21, a jump of 493% YoY. Gross Debt declined by ₹16,345 crore and Net Debt fell by ₹10,389 crore as of June 30, 2021 from its peak on June 30, 2020. Consolidated Net Debt to EBITDA ratio improved further to 2.36x on June 30, 2021, from a peak of 3.83x on June 30, 2020.

Covid Response

Hindalco has prepared to tackle the third wave of Covid by fortifying its efforts to protect employees and the community.

Over 51,000 employees have been vaccinated with at least one dose. In some states, the Government is collaborating with Hindalco to vaccinate the local population at the Company's own hospitals and health centres. Hindalco's dedicated team of 77 doctors and 245 paramedics is working round the clock to serve employees and the community.

Hindalco has boosted medical infrastructure and equipped its own hospitals and health centres with critical care equipment such as CT scan machines, set up oxygen lines in remote locations to serve patients needing ICU care, and enhanced its lab testing facilities. Hindalco has strengthened its medical teams, including adding pediatricians, and upskilling its paramedics.

Business Updates & Recognition

- Aleris Integration work continues with \$100 million run-rate combination cost synergies achieved through the end of Q1 FY22.
- As part of the integration, expansion project in Zhenjiang, China, is expected to begin in the current year with investments of \$375 million over 3 years. This includes a new cold mill, automotive casting house, recycling capabilities, hot mill upgrade, etc.
- The Guthrie, Kentucky automotive finishing plants in the U.S. and in Changzhou, China are both ramping up well.
- Novelis' expansion of recycling, casting, and rolling facilities in Pinda, Brazil is on track, with commissioning expected in Q2 FY22.
- S&P Global Ratings raised its issuer credit rating on Novelis to 'BB' from 'BB-'in July 2021.
- Novelis launched an offering of two unsecured senior notes of \$750 million each, at a coupon of 3.250% and 3.875%, due in 2026 and 2031, respectively.
- 500 Kt Utkal Alumina expansion project to start commercial production in Q2 FY22.



- Credit Rating upgrade by CRISIL from 'AA' to 'AA+' with 'Stable' outlook, in July 2021, for bonds of Hindalco.
- CARE Ratings affirmed 'AA+' Credit Rating with Outlook upgraded from 'Negative' to 'Stable' in June 2021 for long-term loans and bonds of Hindalco.
- Hindalco received highest Short-Term Rating of 'A1+' from 'India Ratings' in June 2021, for issuance of Commercial Paper.

About Hindalco Industries Limited

Hindalco Industries Limited is the metals flagship company of the Aditya Birla Group. An \$18 billion metals powerhouse, Hindalco is the world's largest aluminium company by revenues, and a major player in copper. It is also one of Asia's largest producers of primary aluminium.

Guided by its purpose of building a greener, stronger, smarter world, Hindalco provides innovative solutions for a sustainable planet. Its wholly-owned subsidiary Novelis Inc. is the world's largest producer of aluminium beverage can stock and the largest recycler of used beverage cans (UBCs). Hindalco's copper facility in India comprises a world-class copper smelter, downstream facilities, a fertiliser plant and a captive jetty. The copper smelter is among the world's largest custom smelters at a single location. Hindalco's global footprint spans 48 manufacturing units across 10 countries.

Registered Office: Ahura Centre, 1st Floor, B Wing, Mahakali Caves Road Andheri (East), Mumbai 400 093; Website: www.hindalco.com; E mail: hindalco@adityabirla.com;Corporate Identity No. L27020MH1958PLC011238

Disclaimer: Statements in this "Media Release" describing the company's objectives, projections, estimates, expectations or predictions may be "forward looking statements" within the meaning of applicable securities laws and regulations. Actual results could differ materially from those expressed or implied. Important factors that could make a difference to the company's operations include global and Indian demand supply conditions, finished goods prices, feed stock availability and prices, cyclical demand and pricing in the company's principal markets, changes in Government regulations, tax regimes, economic developments within India and the countries within which the company conducts business and other factors such as litigation and labour negotiations. The company assume no responsibility to publicly amend, modify or revise any forward-looking statement, on the basis of any subsequent development, information or events, or otherwise.



Hindalco Industries Limited



Q1 FY22 Earnings Presentation 06th August, 2021



SAFE HARBOUR



Certain statements in this report may be "forward looking statements" within the meaning of applicable securities laws and regulations. Actual results could differ materially from those expressed or implied. Important factors that could make a difference to the company's operations include global and Indian demand supply conditions, finished goods prices, feed stock availability and prices, cyclical demand and pricing in the company's principal markets, changes in Government regulations, tax regimes, economic developments within India and the countries within which the company conducts business and other factors such as litigation and labour negotiations. The company assume no responsibility to publicly amend, modify or revise any forward looking statement, on the basis of any subsequent development, information or events, or otherwise.

Table of Content

- 1. Hindalco Sustainability Updates
- 2. Key Highlights Q1 FY22
- 3. Economy & Industry Updates Global & Domestic
- 4. Business Performance : Operational & Financial Q1 FY22
 - Novelis
 - Aluminium (India)
 - Copper
 - Consolidated
- 5. Annexures:
 - Consolidated Key Financials
 - Hindalco (India) Business Key Financials
 - Alumina Production Trend



Novelis

Aluminium (India)

Copper



Hindalco (India) Sustainability Updates

Focus on Conservation: Waste, Water, Biodiversity



Environment 82.7% of waste recycled and reused in Q1 FY22 100% of Red Mud from three out of four Alumina Refiners reused in Cement Industries. Utkal refinery is conducting pilot projects for Mine Backfilling and **Waste Recycling**

89.3 % of Ash from Power Plants reused

3rd Party assurance of Mines water inventory in progress inline with **ISO** 14046.

- Mouda ETP plant upgradation and RO plant stabilization completed
- Successful Electrocoagulation pilot test for water separation from emulsion and fluoride reduction
- Committed to ZLD at all sites by 2025, adding one site per year

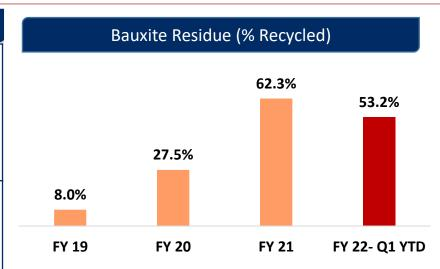
plant in the area of 400 m2 as per the Biodiversity Management Plan (BMP) **Green Cover** by International Union for conservation of Nature (IUCN) **Biodiversity**

Roads

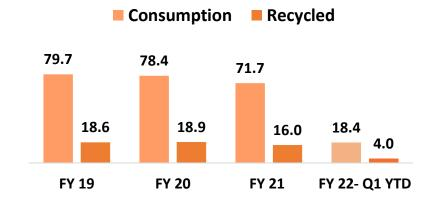
ZLD & Water

- Enhanced the green cover by 12 acres in Q1 FY22; cumulative green cover across all sites is spread over 4684.2 acres
- Green belt enhancement plan developed for ten of the non-BMP sites based on revised Forest department's SOPs for Flora and Fauna conservation

1st Miyawaki plantation (3-tier scientific afforestation) carried out in Aditya







Focus on Renewables & Safety



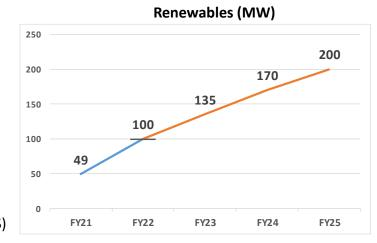
Renewable Energy

Onsite Renewable (Primarily solar)

- Potential ~ 246 MW.
- FY22 52 MW implementation across 5 locations are on track (49 MW already implemented)
- FY23 32 MW Identified so far including floating solar

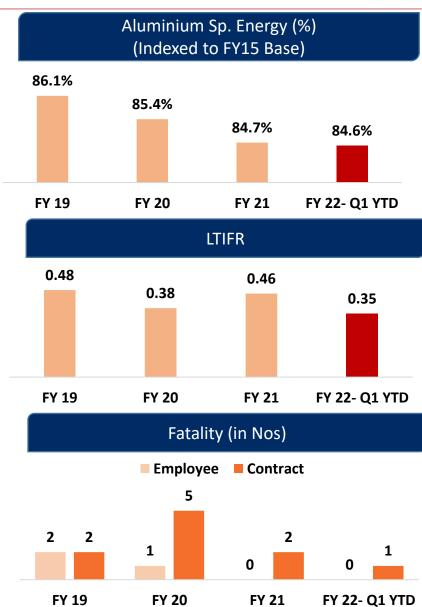
Other Initiatives

- Continuously exploring & evaluating large scale.
 Renewable projects with storage (Pumped Hydro).
 - Grid upgrade to 400 KV initiated at Aditya.
 Timeframe 2 Years.
- Evaluating emerging technologies on Carbon Capture (CCUS)
 Target for Pilot FY23.



Workforce Health & Safety

- **SIF prevention program:** 461 situations having risk identified and action plan for mitigation of 449 prepared and under implementation
- New Contractor Safety Management Program implementation status: SAQ score not less than 81% at each unit with plan to take it to 90% in Q2.
- In "Line of Fire" work situations: 1872 situation identified and control measures for more than 90% situation
- **Digitization:** e-permit implemented, Drone & Video Analytics for high-risk work like Confined Space Entry and Work at height
- "TapRoot" Software for RCA and incorporation BBS module in Enablon
- Corporate / Cross Entity Safety Audit: 43 additional SIF situation identified
- Review of Risk Assessment: 43289 activities having human intervention rescreened





Business Performance Key Highlights - Q1 FY22

Key Highlights: Q1 FY22



Novelis*

- Shipments of 973Kt (774Kt), up 26% YoY driven by strong demand across all business segments
- Record adjusted EBITDA at \$555 million (\$253 million), up 119% YoY on the back of higher volumes and favorable product mix, favorable metal benefits and a \$47 million gain related to a favorable decision in a Brazilian tax litigation
- Adjusted EBITDA per ton at \$570 (\$327/t) up 75% YoY; \$522 per ton, excluding gain related to Brazilian tax litigation in Q1FY22
- Net Income from continuing operations at \$303 million (vs Loss of \$61 million in Q1 FY21); Net Income (excluding special items#) at \$260 million (\$22 million) up 1082% YoY
- Aleris Integration work continues with \$100 million run-rate combination synergies achieved in Q1FY22
- Credit Rating upgrades by S&P Global Ratings raised issuer rating to 'BB' from 'BB-' on 22nd July 2021
- Launched an offering of two unsecured senior notes of \$750 million each, at a coupon of 3.250% and 3.875% due in 2026 and 2031 respectively.

Aluminium (India)

- Record quarterly EBITDA at ₹2,352 crore (₹973 crore) up 142%, on account of favorable macros, improved mix and better operational efficiencies
- EBITDA margin at 37.5% (22%), highest in last thirteen years and continues to be one of the best in the industry
- Aluminium Metal sales at 303Kt (303Kt), was flat YoY
- Aluminium VAP (excluding wire rods) sales at 82Kt (35kt) up 137%, on account of sharp recovery in the domestic demand
- 500Kt Utkal Alumina expansion commercial production to begin in Q2-FY22.

Note: Numbers in parenthesis() represent Q1 FY21 unless specified
*as per the US GAAP #Tax-effected special items include loss on extinguishment of debt, restructuring & impairment and metal price lag, in Novelis

Key Highlights: Q1 FY22





Copper

- Successful ramp-up of Smelter-3 post shutdown in Q1 FY22.
- Cathode production was at 63Kt (41Kt) up 52% YoY; CC Rods production was at 44Kt (26Kt) up 67% YoY
- Metal sales volumes at 80Kt (58Kt) up 36% YoY; CC Rods sales at 46 kt (31Kt), up 50% YoY with the market recovery
- EBITDA at ₹261 crore (₹66 crore) up 295% YoY

Consolidated

- Record quarterly EBITDA at ₹6,790 crore (₹2,359 crore), up 188% YoY
- PAT for continuing operations at ₹3,254 crore (vs loss of ₹569 crore)
- Strong Treasury Balance of \$872 million in Novelis and ₹9,425 crore in Hindalco India at the end of June 2021
- Gross Debt is down by ₹16,345 crore and Net Debt is down by ₹10,389 crore as on June 30, 2021 from its peak on June 30, 2020
- Net Debt to EBITDA has significantly improved to 2.36x as at June 30, 2021 (vs 3.83x as at June 30, 2020)
- Credit Rating upgrade by CRISIL from 'AA' to 'AA+' with 'Stable' outlook in July 2021 for bonds of Hindalco
- CARE Ratings also affirmed 'AA+' Credit Rating with Outlook upgraded from 'Negative' to 'Stable' in June 2021 for long term loans and bonds of Hindalco
- Received highest Short-Term Rating of 'A1+' from 'India Ratings' in June 2021 for issuance of Commercial Paper

Note: a) Numbers in parenthesis() represent Q1FY21 unless specified

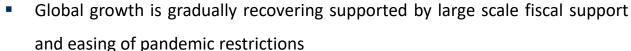


Economy & Industry Updates Global & Domestic

Economy Updates







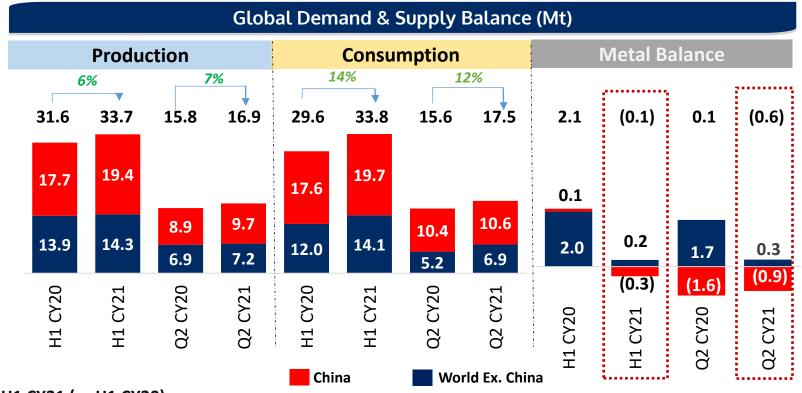
- However, recovery is uneven and being held back by resurgence of Covid cases, slow vaccination progress and limited policy progress specially in EM
- GDP growth contracted 3.2 % in CY20 and is expected to rebound to 6.0% in
 CY21 and 4.9% in CY22 (Source: IMF, July 2021)
- Risks future path of pandemic, rising government debts, higher global inflation and slow pace of vaccine administration in EM

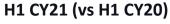


- India's economic recovery was interrupted by the second wave. Extent of economic damage likely to be lesser than the first wave
- Tapering of second wave, push in vaccination roll-out, pent up demand and easing of restrictions will drive economic momentum going forward
- The RBI estimates FY22 GDP growth at 9.5%, after a contraction of 7.3% in FY21. IMF latest forecasts for FY22 are also on similar lines
- Adverse supply shocks and rise in oil prices have also intensified upside risks to inflation which RBI is closely watching
- Downside risks- rising inflation, probable 3rd wave of Covid and fiscal constraints

Global Aluminium Industry



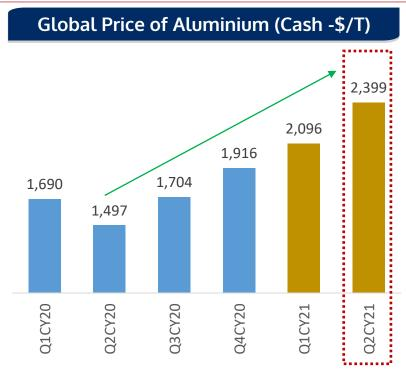




- Global production grew by 6%, consumption increased by 14%, leading to deficit of 0.1 Mt
 - China: Production increased by 9%, consumption grew by 12%, leading to deficit of 0.3 Mt
 - World Ex-China: Production was up by 3%, consumption rose by 18%, reducing the surplus to 0.2 Mt

Q2 CY21 (vs Q2 CY20)

- Global production expanded by 7%, consumption grew by 12%, leading to overall deficit of 0.6 Mt
 - China: Production rose by 9%, while consumption increased by 1%, leading to a deficit of 0.9 Mt
 - World Ex-China: Production grew by 4%, consumption improved by 33%, leading to surplus of 0.3 Mt

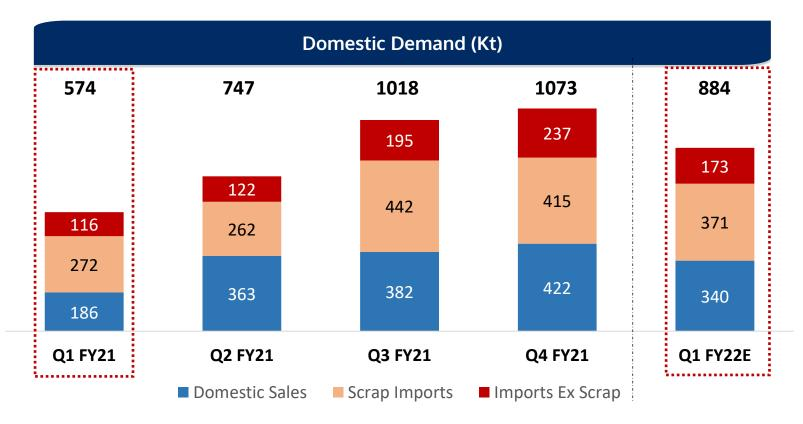


Global aluminium prices continued to improve

- Q2 CY21 prices improved to \$2,399/t up from \$2,096 in Q1 CY21.
- Global aluminium prices in QTD (Q2CY21) is \$2,487/ton

Domestic Aluminium Industry





- In Q1 FY22, domestic demand is estimated to record 884 Kt (54% growth YoY) due to base effect; this demand is estimated to drop by 18% sequentially.
- In Q1FY22, lockdowns in the country, due to the second wave of Covid has impacted demand of automotive, which has subsequently led to a decline of imports of casting scrap in this quarter by around 10% sequentially
- Lockdowns and phased unlocking of markets has also led to softening of Electrical, Building & Construction, Consumer Durables, Industrial Machinery. However, demand was strong in food and pharma packaging for the overall domestic market.

■ In Q1FY22, sequentially, other imports excluding scrap also strongly de-grew by 27%, while domestic sales fell by 19% YoY to 173 KT

Aluminium Flat Rolled Products (FRP) Industry



• The global FRP Demand is estimated to grow by ~9% in CY21 (vs CY20 contraction of ~4%) on account of demand recovery and base effect.

Beverage Cans CY21E Growth in Market Demand 3-6%

- Customer demand continue to rise across all the regions
- Increasing demand of cans is driven by higher at- home consumption as well as increasing share of Cans as the sustainable packaging option for beverages.
- Significant Can maker capacity expansions announced next 2-3 years across all regions

Automotive CY21E Growth in Market Demand 20-25%

- Semi-conductor shortage to have limited short-term impact on OEM production and sheet demand
- Strong demand driven by new program adoption and increased consumer preference for SUVs, pick-up trucks, electric vehicles and premium vehicles

Aerospace

CY21E Growth in Market Demand



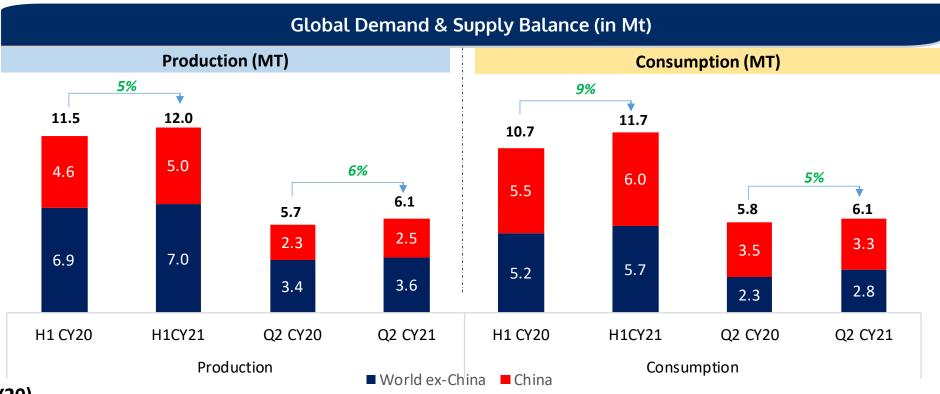
- Vaccine rollout a positive, but do not expect significant improvement in CY21 as consumer air travel remains restricted
- Heavily overstocked Aerospace supply chain; bookings improving but recovery could be prolonged and uneven

India FRP Demand is estimated to grow YoY due to low base effect and is expected to decline sequentially due to lockdown in the country Q1-FY22 on account of COVID 2nd wave.

- Pharma and food packaging are expected to grow whereas other sectors such as consumer durables, automotive, B&C will face some headwinds
- Demand is estimated to recover in Q2-FY22 in a phased manner with unlocking in the country, post recovery from the 2nd wave

Copper Industry (Global)





H1 CY21 (vs H1 CY20)

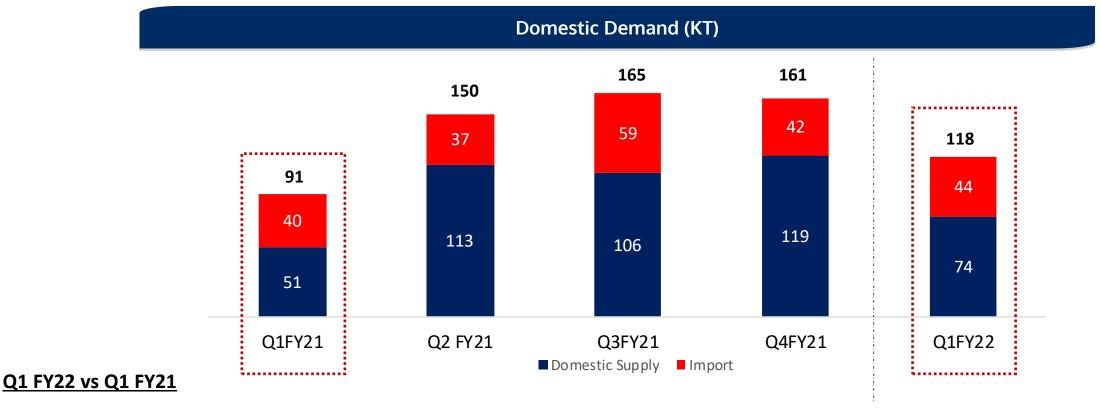
- Global copper production grew by 5% and Consumption grew by 9% YoY due to base effect
 - China production and consumption both grew by 9% YoY
 - World Ex China production grew by 2.5% YoY, where as consumption grew by 9% YoY

Q2 CY21 (vs Q2 CY20)

- Global copper production grew by 6% and consumption grew by 5% YoY
 - China production grew by 7% YoY while consumption de-grew by 6% due to lower physical demand impacted by the steep rise in the global prices of copper
 - World Ex China Production grew by 6% YoY whereas the consumption grew by 22% YoY on account of faster recovery

Copper Industry (Domestic)





- Domestic market demand grew by 30% YoY at 118 KT in Q1 FY22 vs 91 KT in Q1 FY21. In Q1FY22.
- Domestic refined copper demand declined by around 27% to 118 KT in Q1 FY22 from 161 KT Q4 FY21 due to softening of market impacted by lockdowns in the country due to 2nd wave of COVID-19.





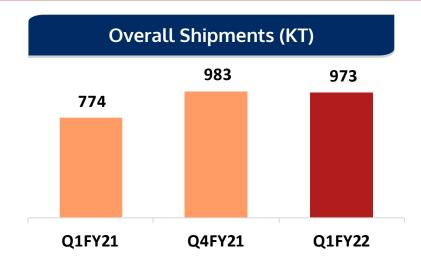
Business Performance: Q1 FY22



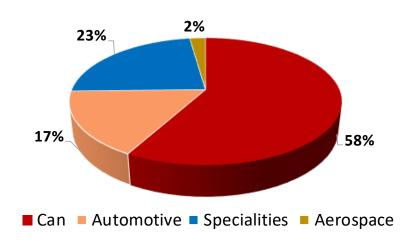
Novelis

Operational Performance – Novelis







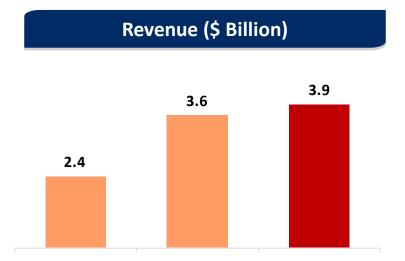


- Record quarterly financial performance backed by favorable markets and operational excellence in Q1 FY22
- Shipments at 973 Kt in Q1FY22 up 26% YoY
- Automotive shipments are more than double the prior year despite some headwinds from the current semiconductor chip shortage impacting the automotive industry.
- Beverage packaging and specialty product shipments benefited from continuing strong market demand across all regions
- Expansion project updates:
 - Recycling, Casting and Rolling expansion in Pinda, Brazil on track with Recycling and rolling capacity to commission in Q2-FY22.
 - Automotive finishing plants in Guthrie, Kentucky in the US and Changzhou in China -Customer qualifications and ramping up are in-line with expectations.
- Aleris Integration updates:
 - Integration work continues with \$100 million run-rate combination cost synergies already achieved in Q1-FY22 (Total Potential to exceed \$120 million)
 - Expansion project in Zhenjiang, China which is part of the integration, is expected to begin in the current year with capital investments of \$375 million over 3 years.
 - These investments include new cold mill, automotive casting house, recycling capabilities, hot mill upgrade, etc.
 - Strategic synergies from China integration total potential \$100 million

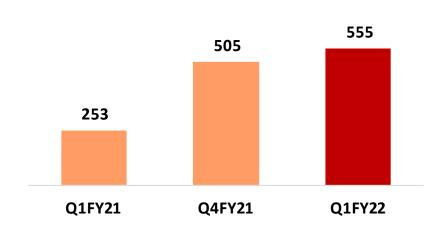
Financial Performance – Novelis

Q1FY22

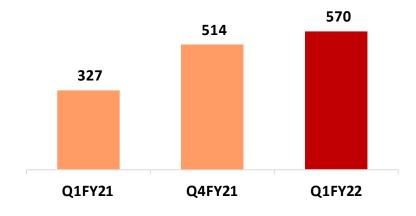




Adjusted EBITDA (\$ Million)



Adjusted EBITDA (\$/tonne)



Net sales in Q1 FY22 stands at \$3.9 billion up 59% YoY driven by a 26% increase in shipments, favorable product mix and higher average aluminum prices

Q4FY21

Q1FY21

- All time high adjusted EBITDA at \$555 million in Q1 FY22, up 119% YoY, on the back of higher volume and favorable product mix, as well as favorable metal benefits and a \$47 million gain related to a favorable decision in a Brazilian tax litigation.
- Adjusted EBITDA per ton at \$570/t in Q1 FY22, up 75% YoY; \$522/t, excluding gain related to Brazilian tax litigation Q1 FY22

Note: All above numbers are as per the US GAAP

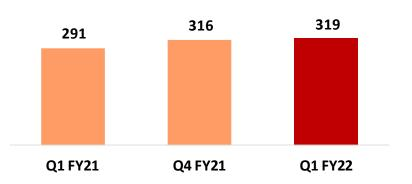


Aluminium (India)

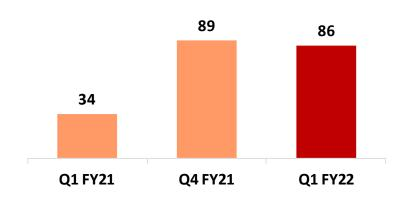
Aluminium Metal & VAP - Production and Sales in Kt





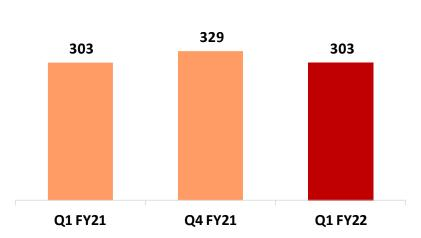


Production: Aluminium VAP# (Kt)

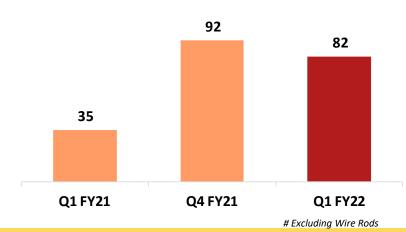


- Aluminium Metal Production up 9% YoY and 1% QoQ
- Aluminum VAP production was higher by 150% YoY in Q1 FY22
- Alumina production in Q1 FY22 was at 718 Kt up 15% YoY and 3% QoQ

Sales: Aluminium Metal (Kt)



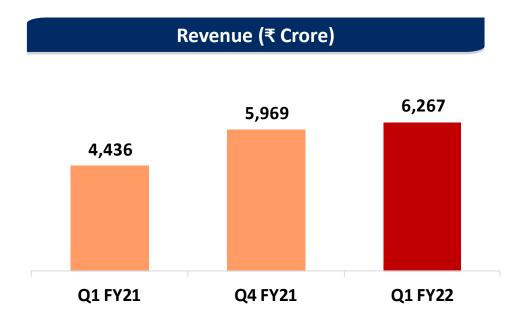
Sales: Aluminium VAP# (Kt)



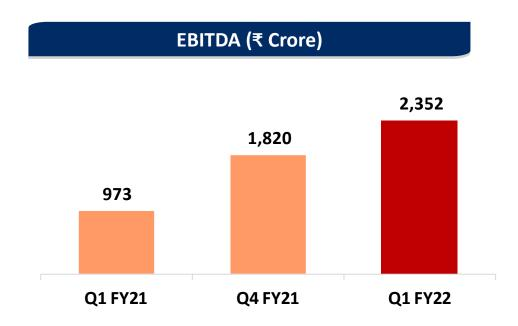
- Domestic Sales as % of total metal sales was 44% in Q1 FY22 (vs 20% in Q1 FY21)
- VAP sales were 27% as a % to total metal sales in Q1 FY22 (vs 11% in Q1 FY21.)

Financial Performance - Aluminium (India)





Aluminium revenues were up 41% YoY, with higher global prices of aluminium in Q1 FY22 vs Q1 FY21



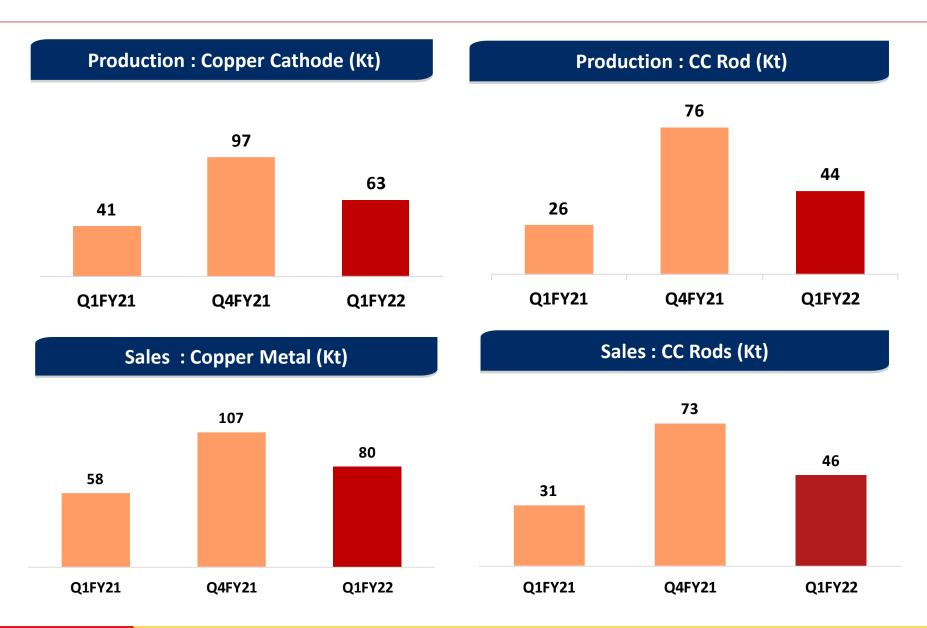
- Record EBITDA at ₹2,352 crore, up 142% YoY in Q1 FY22 on account of favorable macros, better efficiencies, improved mix and a strong market recovery
- **EBITDA margins at a all time high of 37.5%**, and highest in last thirteen years and continues to be one of the best in the industry



Copper

Copper Metal & VAP - Production and Sales in Kt



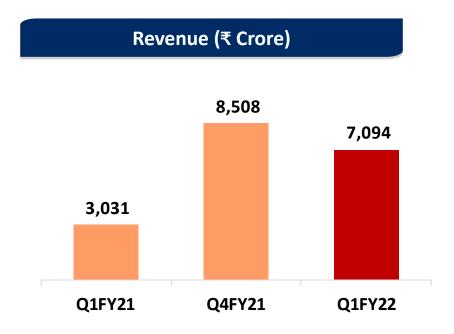


Cathode Production low due to maintenance shutdown in Smelter-3

Metal and CC Rod sales were low due to lower production softening of and the domestic market in Q1FY22

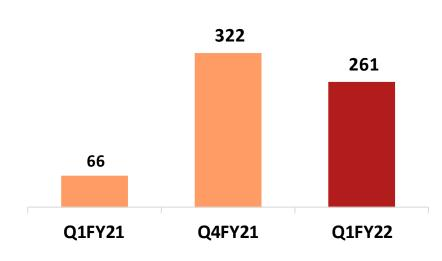
Financial Performance – Copper Business





 Revenues were up by 134% YoY in Q1 FY22, on account of higher global prices of copper compared to the corresponding quarter of the last year

EBITDA (₹ Crore)



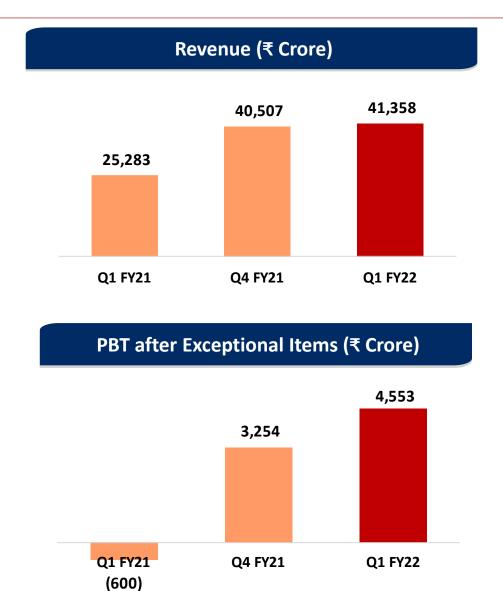
 EBITDA at ₹261 crore in Q1 FY22 compared to ₹66 crore in the corresponding quarter, up 295% YoY

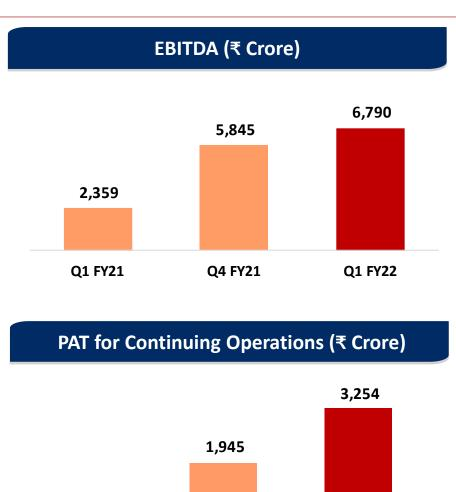


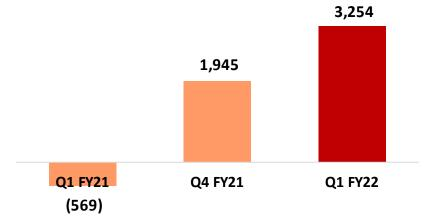
Consolidated Financial Performance

Consolidated Financial Performance









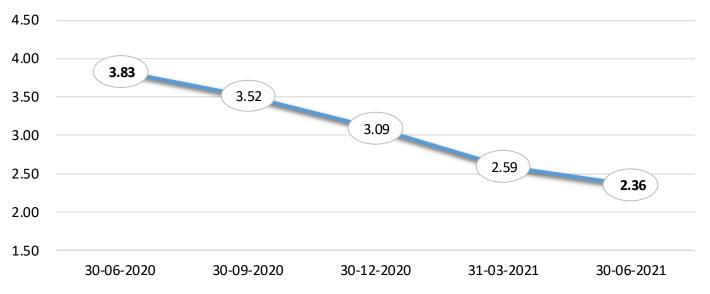
Consolidated (Debt Position)



(₹ Crores)

Particulars	As on				
	30-Jun-20	30-Sep-20	31-Dec-20	31-Mar-21	30-Jun-21
Gross Debt	84,181	78,266	71,996	65,994	67,836
Cash & Cash Equivalents	21,879	20,265	18,194	18,575	15,923
Net Debt	62,302	58,001	53,802	47,419	51,913
TTM Adjusted EBITDA	16,276	16,491	17,409	18,293	21,997

Net Debt : EBITDA(x)





In Summary

Key Focus Areas



Profitable Growth



Profitable growth through investments in recycling, debottlenecking and organic expansions in more stable and predictable downstream businesses



Creating a sustainable world together through strong commitment to ESG



Product Mix Diversification / Enhancement

Enrich product mix through increasing the share of high-end value-added products in the overall product portfolio

Stakeholder Value **Enhancement**



Optimum Capital Structure

Strengthen capital structure by accelerating the pace of deleveraging through robust cash generation



Thank You





Annexures

Hindalco Industries Limited 33

Consolidated – Key Financials



Particulars (₹ Crore)	Q1 FY21	Q4 FY21	Q1 FY22	Change YoY %	QoQ Change %
Revenue from Operations	25,283	40,507	41,358	64%	2%
Earning Before Interest, Tax, Depreciation & Amortisation (EBITDA)					
Novelis*	1,919	3,705	4,090	113%	10%
Aluminium	973	1,820	2,352	142%	29%
Copper	66	322	261		-19%
All Other Segments	1	13	(6)		
Business Segment EBITDA	2,959	5,860	6,697	126%	14%
Unallocable Income/ (Expense) - (Net) & GAAP Adjustments	(600)	(15)	93		
EBITDA	2,359	5,845	6,790	188%	16%
Finance Costs	992	903	820	17%	9%
PBDT	1,367	4,942	5,970	337%	21%
Depreciation & Amortisation (including impairment)	1,551	1,722	1,649	-6%	4%
Share in Profit/ (Loss) in Equity Accounted Investments (Net of Tax)	3	-	2		
Profit before Exceptional Items and Tax	(181)	3,220	4,323	2488%	34%
Exceptional Income/ (Expenses) (Net)#	(419)	34	230		
Profit Before Tax (After Exceptional Item)	(600)	3,254	4,553	859%	40%
Tax	(31)	1,309	1,299		
Profit/ (Loss) from Continuing Operations	(569)	1,945	3,254	672%	67%
Profit/ (Loss) from Discontinued Operations	(140)	(17)	(467)		
Profit/ (Loss) After Tax	(709)	1,928	2,787	493%	45%

*As per US GAAP; # Exceptional Income / (Expenses) for Q1FY22, exclude ₹346 crore (net of litigation cost of ₹9 crore) which represents the principal portion on PIS and COFINS related tax credit income as it is included in the Novelis segment result.

Hindalco Industries Limited 34

Hindalco (India) Business – Key Financials



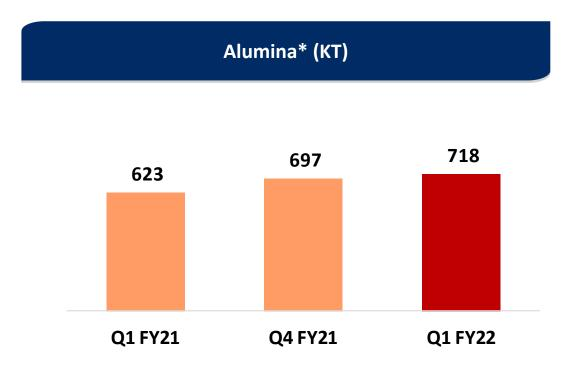
(₹ Crore)

Particulars	Q1 FY21	Q4 FY21	Q1 FY22	YOY Change %	QoQ Change%
Revenue from Operations	7,464	14,471	13,349	79%	-8%
<u>EBITDA</u>					
Aluminium	973	1,820	2,352	142%	29%
Copper	66	322	261	295%	-19%
Other Segments	1	7	1	0%	-86%
Business Segment EBITDA	1,040	2,149	2,614	151%	22%
Unallocable Income/ (Expense) (Net)	98	(248)	(101)		
EBITDA	1,138	1,901	2,513	121%	32%
Finance Costs	457	359	373	18%	-4%
PBDT	681	1,542	2,140	214%	39%
Depreciation	514	526	525	-2%	
Profit before Exceptional Items and Tax	167	1,016	1,615	867%	59%
Exceptional Income/ (Expenses) (Net)	(39)	23	-		
Profit Before Tax (After Exceptional Item)	128	1,039	1,615	1162%	55%
Тах	44	386	578		
Profit/ (Loss) After Tax	84	653	1,037	1135%	59%

Hindalco Industries Limited

Production – Alumina





- Total Alumina production was up 15% YoY and 3% sequentially in Q1 FY22
- Production at Utkal Alumina refinery was 425 Kt in Q1 FY22 after the ramp up post maintenance shutdown taken in Q4 FY21



For Further Queries Please Contact:

Subir Sen,

Investor Relations

Telephone- +91 22 6662 6666

E mail: hilinvestors@adityabirla.com

Website: www.hindalco.com

Registered Office

Ahura Centre, 1st Floor, B Wing

Mahakali Caves Road Andheri (East), Mumbai 400 093

Telephone- +91 22 6691 7000 Website: www.hindalco.com E mail: hindalco@adityabirla.com

Corporate Identity No. L27020MH1958PLC011238



The Board of Directors Hindalco Industries Limited Ahura Centre, 1st Floor, B Wing Mahakali Caves Road Andheri (East) Mumbai-400093

- 1. We have reviewed the unaudited financial results of Hindalco Industries Limited (the "Company") for the quarter ended June 30, 2021 which are included in the accompanying 'Statement of Standalone Unaudited Financial Results for the Quarter ended June 30, 2021' (the "Statement"). The Statement has been prepared by the Company pursuant to Regulation 33 of the SEBI (Listing Obligations and Disclosure Requirements) Regulations, 2015, as amended (the "Listing Regulations, 2015"), which has been initialled by us for identification purposes.
- 2. This Statement, which is the responsibility of the Company's Management and approved by the Board of Directors, has been prepared in accordance with the recognition and measurement principles laid down in Indian Accounting Standard 34 "Interim Financial Reporting" ("Ind AS 34"), prescribed under Section 133 of the Companies Act, 2013, and other accounting principles generally accepted in India. Our responsibility is to express a conclusion on the Statement based on our review.
- 3. We conducted our review of the Statement in accordance with the Standard on Review Engagements (SRE) 2410 "Review of Interim Financial Information Performed by the Independent Auditor of the Entity", issued by the Institute of Chartered Accountants of India. This Standard requires that we plan and perform the review to obtain moderate assurance as to whether the Statement is free of material misstatement. A review of interim financial information consists of making inquiries, primarily of persons responsible for financial and accounting matters, and applying analytical and other review procedures. A review is substantially less in scope than an audit conducted in accordance with Standards on Auditing and consequently does not enable us to obtain assurance that we would become aware of all significant matters that might be identified in an audit. Accordingly, we do not express an audit opinion.
- 4. Based on our review conducted as above, nothing has come to our attention that causes us to believe that the Statement has not been prepared in all material respects in accordance with the recognition and measurement principles laid down in the aforesaid Indian Accounting Standard and other accounting principles generally accepted in India and has not disclosed the information required to be disclosed in terms of Regulation 33 of the Listing Regulations, 2015 including the manner in which it is to be disclosed, or that it contains any material misstatement.

For Price Waterhouse & Co Chartered Accountant LLP Firm Registration Number: 304026E/E-300009

Aurah George
Partner

Membership Number: 045255

UDIN: 21045255AAAAKI3341

Mumbai

Date: August 06, 2021

Price Waterhouse & Co Chartered Accountants LLP, 252, Veer Savarkar Marg, Shivaji Park, Dadar (West) Mumbai - 400 028

T: +91 (22) 66691500, F: +91 (22) 66547804 / 07

Registered office and Head office: Plot No. Y-14, Block EP, Sector V, Salt Lake Electronic Complex, Bidhan Nagar, Kolkata 700 091

The Board of Directors Hindalco Industries Limited Ahura Centre, 1st Floor, B Wing Mahakali Caves Road Andheri (East) Mumbai-400093

- 1. We have reviewed the consolidated unaudited financial results of Hindalco Industries Limited (the "Parent Company"), its subsidiaries (the Parent Company and its subsidiaries hereinafter referred to as the "Group"), joint ventures and associate companies for the quarter ended June 30, 2021 which are included in the accompanying 'Statement of Consolidated Unaudited Financial Results for the Quarter ended June 30, 2021' (the "Statement"). The Statement is being submitted by the Parent Company pursuant to the requirement of Regulation 33 of the SEBI (Listing Obligations and Disclosure Requirements) Regulations, 2015, as amended (the "Listing Regulations 2015"), which has been initialled by us for identification purposes.
- 2. This Statement, which is the responsibility of the Parent Company's Management and has been approved by the Parent's Board of Directors, has been prepared in accordance with the recognition and measurement principles laid down in Indian Accounting Standard 34 "Interim Financial Reporting" ("Ind AS 34"), prescribed under Section 133 of the Companies Act, 2013, and other accounting principles generally accepted in India. Our responsibility is to express a conclusion on the Statement based on our review.
- 3. We conducted our review of the Statement in accordance with the Standard on Review Engagements (SRE) 2410 "Review of Interim Financial Information Performed by the Independent Auditor of the Entity", issued by the Institute of Chartered Accountants of India. This Standard requires that we plan and perform the review to obtain moderate assurance as to whether the Statement is free of material misstatement. A review of interim financial information consists of making inquiries, primarily of persons responsible for financial and accounting matters, and applying analytical and other review procedures. A review is substantially less in scope than an audit conducted in accordance with Standards on Auditing and consequently does not enable us to obtain assurance that we would become aware of all significant matters that might be identified in an audit. Accordingly, we do not express an audit opinion.

We also performed procedures in accordance with the circular issued by the SEBI under Regulation 33 (8) of the SEBI (Listing Obligations and Disclosure Requirements) Regulations, 2015, as amended, to the extent applicable.

- 4. The Statement includes the results of the entities listed in Annexure -1.
- 5. Based on our review conducted and procedures performed as stated in paragraph 3 above and based on the consideration of the review reports of the other auditors referred to in paragraph 6 below, nothing has come to our attention that causes us to believe that the accompanying Statement has not been prepared in all material respects in accordance with the recognition and measurement principles laid down in the aforesaid Indian Accounting Standard and other accounting principles generally accepted in India and has not disclosed the information required to be disclosed in terms of Regulation 33 of the Listing Regulations 2015, including the manner in which it is to be disclosed, or that it contains any material misstatement.



Price Waterhouse & Co Chartered Accountants LLP, 252, Veer Savarkar Marg, Shivaji Park, Dadar (West) Mumbai - 400 028

......

T: +91 (22) 66691500, F: +91 (22) 66547804 / 07

Registered office and Head office: Plot No. Y-14, Block EP, Sector V, Salt Lake Electronic Complex, Bidhan Nagar, Kolkata 700 091

The Board of Directors Hindalco Industries Limited Page 2 of 2

- We did not review the interim financial information of two subsidiaries and consolidated interim financial information of one subsidiary included in the consolidated unaudited financial results, whose interim financial information reflect total revenues of Rs. 28,713 crores, total net profit after tax of Rs. 1,891 crores and total comprehensive income of Rs. 2,265 crores for the quarter ended June 30, 2021, as considered in the consolidated unaudited financial results. The consolidated unaudited financial results also includes the Group's share of net profit after tax of Rs. * and total comprehensive income of Rs. * for the quarter ended June 30, 2021, as considered in the consolidated unaudited financial results, in respect of three associates, whose interim financial results have not been reviewed by us. These interim financial information/financial results have been reviewed by other auditors in accordance with SRE/ISRE 2410, Review of Interim Financial Information Performed by the Independent Auditor of the Entity and their reports, vide which they have issued an unmodified conclusion, have been furnished to us by the Management and our conclusion on the Statement, in so far as it relates to the amounts and disclosures included in respect of these subsidiaries and associates companies, is based solely on the reports of the other auditors and the procedures performed by us as stated in paragraph 3 above. Our conclusion on the Statement is not modified in respect of the above matter.
 - * represent figures below the rounding convention used in this report
- 7. The consolidated unaudited financial results includes the interim financial information of ten subsidiaries which have not been reviewed by their auditors, whose interim financial information reflect total revenue of Rs. 86 crores, total net (loss) after tax of Rs. (19) crores and total comprehensive income of Rs. 55 crores for the quarter ended June 30, 2021, as considered in the consolidated unaudited financial results. The consolidated unaudited financial results also includes the Group's share of net profit after tax of Rs. 2 crores and total comprehensive income of Rs. 2 crores for the quarter ended June 30, 2021, as considered in the consolidated unaudited financial results, in respect of two joint ventures and one associate company, based on their interim financial information which have not been reviewed by their auditors. According to the information and explanations given to us by the Management, these interim financial information are not material to the Group. Our conclusion on the Statement is not modified in respect of the above matter.

For Price Waterhouse & Co. Chartered Accountant LLP Firm Registration Number: 304026E/E-300009 Chartered Accountants

Aarah George

Barah George

Partner

Membership Number: 045255 UDIN: 21045255AAAAKH3202

Place: Mumbai Date: August 6, 2021

Annexure 1

Sr. No.	Name
	Subsidiaries
1	Utkal Alumina International Limited
2	Minerals & Minerals Limited
3	AV Minerals (Netherlands) N.V.
4	Dahej Harbour & Infrastructure Limited
5	Hindalco Almex Aerospace imited
6	East Coast Bauxite Mining Company
7	Renuka Investments & Finance Limited
8	Renukeshwar Investments & Finance Limited
9	Lucknow Finance Company Limited
10	Suvas Holdings Limited
11	Hindalco Jan Seva Trust
12	Copper Jan Seva Trust
13	Utkal Alumina Jan Seva Trust
14	Utkal Alumina Social Welfare Foundation
15	Kosala Livelihood and Social Foundation
16	A V Metal Inc.
17	Hindalco do Brasil Industria e Comercio de Alumina Ltda
18	Novelis Inc.
19	Novelis do Brasil Ltda
20	Brecha Energetica Ltda
21	4260848 Canada Inc.
22	4260856 Canada Inc.
23	8018227 Canada Inc.
24	Novelis (China) Aluminum Products Co. Ltd.
	Novelis (Shanghai) Aluminum Trading Company
25 26	Novelis (Shanghai) Administra Trading Company Novelis Lamines France S.A.S.
	Novelis PAE S.A.S.
27	
28	Novelis Aluminum Beteiligungs GmbH Novelis Deutschland GmbH
29	
30	Novelis Sheet Ingot GmbH
31	Novelis (India) Infotech Ltd.
32	Novelis Aluminum Holding Unlimited Company
33	Novelis Italia SpA
34	Novelis de Mexico S.A. de C.V.
35	Novelis Korea Limited
36	Novelis AG
37	Novelis Switzerland S.A.
38	Novelis MEA Ltd.
39	Novelis Europe Holdings Limited
40	Novelis UK Ltd.
41	Novelis Services Limited
42	Novelis Corporation
43	Novelis South America Holdings LLC



Sr. No.	Name
44	Novelis Holdings Inc.
45	Novelis Services (North America) Inc.
46	Novelis Global Employment Organization, Inc.
47	Novelis Services (Europe) Inc.
48	Saras Micro Devices, Inc.
49	Novelis Vietnam Company Limited
50	Aleris Asia Pacific International (Barbados) Ltd.
51	Aleris Aluminum (Zhenjiang) Co., Ltd.
52	Aleris (Shanghai) Trading Co., Ltd.
53	Aleris Asia Pacific Limited
54	Aleris Aluminum Japan, Ltd.
55	Aleris Aluminum Denmark ApS
56	Aleris Aluminum France S.a.r.l.
57	Aleris Casthouse Germany GmbH
58	Aleris Deutschland Holding GmbH
59	Aleris Rolled Products Germany GmbH
60	Aleris Aluminum Netherlands B.V.
61	Aleris Aluminum Poland sp. z.o.o.
62	Aleris Switzerland GmbH
63	Aleris Aluminum UK Limited
64	Aleris Holding Canada ULC
65	Aleris Corporation
66	Aleris International Inc.
67	Aleris Rolled Products, LLC
68	Aleris RM, Inc.
69	Aleris Rolled Products, Inc.
70	Nichols Aluminum LLC
71	Aleris Rolled Products Sales Corporation
72	IMCO Recycling of Ohio, LLC
73	Name Acquisition Co.
74	Nichols Aluminum-Alabama LLC
75	UWA Acquisition Co
70	6 Williequisition 66
Sr. No.	Name
	Joint Ventures
1	MNH Shakti Limited
2	Hydromine Global Minerals (GMBH) Limited
	Associates
1	Aditya Birla Science & Technology Company Private Limited
2	Aditya Birla Renewables Subsidiary Limited
3	Aditya Birla Renewables Utkal Limited
3 4	Aditya Birla Renewables Solar Limited
5	Deutsche Aluminum Verpachung Recycling GMBH
6	France Aluminum Recyclage SPA
U	1 rance ruminium recyclage of A

Ay-



HINDALCO INDUSTRIES LIMITED

Regd. Office: Ahura Centre, 1st Floor, B-Wing, Mahakali Caves Road, Andheri (East), Mumbai 400093

Website: www.hindalco.com, Email: hindalco@adityabirla.com, Corporate Identity No. L27020MH1958PLC011238

Statement of Consolidated Unaudited Financial Results	ioi the Quarter end		:UZI rore, except oth	erwise state
		Year ender		
Particulars	30/06/2021 (Unaudited)	Quarter ended 31/03/2021 (Unaudited) (Refer Note 9)	30/06/2020 (Unaudited)	31/03/2023 (Audited)
CONTINUING OPERATIONS:				
INCOME Revenue from Operations	41,358	40,507	25,283	131,98
Other Income	267	189	419	1,22
Total Income	41,625	40,696	25,702	133,20
EXPENSES				
Cost of Materials Consumed	26,049	25,101	13,714	77,63
Trade Purchases Change in Inventories of Finished Goods, Work-in-Progress and Stock-in-Trade	257	41 (803)	189 1,158	1,09
Employee Benefits Expense	(2,519) 3,028	2,928	2,527	(2,14 10,78
Power and Fuel	2,406	2,315	1,900	8,64
Finance Cost	820	903	992	3,73
Depreciation and Amortization Expense	1,645	1,721	1,544	6,62
Impairment Loss/ (Reversal) of Non-Current Assets (Net) Impairment Loss/ (Reversal) on Financial Assets (Net)	144	1 (10)	(17)	13
Other Expenses	5,816	5,279	3,872	18,32
Total Expenses	37,650	37,476	25,886	124,81
Profit/ (Loss) before Share in Profit/ (Loss) in Equity Accounted Investments,	3,975	3,220	(184)	8,39
Exceptional Items and Tax	3,975	3,220	(104)	8,39
Share in Profit/ (Loss) in Equity Accounted Investments (Net of Tax)	2		3	
Profit/ (Loss) before Exceptional Items and Tax Exceptional Income / (Expenses) (Net) (Refer Nete 5)	3,977	3,220	(181)	8,39
Exceptional Income/ (Expenses) (Net) (Refer Note 5) Profit/ (Loss) before Tax	576 4,553	34 3,254	(419) (600)	7,90
Tax Expense	4,555	3,234	(000)	7,50
Current Tax Expense	686	703	294	1,88
Deferred Tax Expense/ (Benefit)	613	606	(325)	84
Profit/ (Loss) for the Period from Continuing Operations	3,254	1,945	(569)	5,18
I. DISCONTINUED OPERATIONS: (Refer Note 4)	/acmi	(4.5)	(4.00)	(2.05
Profit/ (Loss) for the Period From Discontinued Operations Tax Expense/ (Benefit) of Discontinued Operations	(469)	(15)	(188)	(2,06)
Profit/ (Loss) for the Period from Discontinued Operations	(467)	(17)	(140)	(1,69
Profit/ (Loss) for the Period	2,787	1,928	(709)	3,48
Other Comprehensive Income/ (Loss)				
Items that will not be reclassified to Statement of Profit and Loss				
Remeasurement of Defined Benefit Obligation	(334)	1,719	(369)	1,11
Remeasurement of Defined Benefit Obligation of Discontinued Operations Change in Fair Value of Equity Instruments Designated as FVTOCI	349	1,934	21 1,027	6 4,35
Share in Equity Accounted Investments	343	1,534	1,027	4,33
Income Tax effect	76	(458)	91	(32
Items that will be reclassified to Statement of Profit and Loss				
Change in Fair Value of Debt Instruments Designated as FVTOCI	(0.00)	(12)	2	(9
Effective Portion of Cash Flow Hedges Cost of Hedging Reserve	(876)	(1,380)	(345) (174)	(1,769
Foreign Currency Translation Reserve	682	(849)	427	95
Foreign Currency Translation Reserve of Discontinued Operations		2	64	
Income Tax effect	288	405	147	56.
Other Comprehensive Income/ (Loss) for the Period	159	1,396	891	4,78
Total Comprehensive Income/ (Loss) for the Period	2,946	3,324	182	8,26
Profit/ (Loss) attributable to:	2.707	1 020	(700)	2.40
Owners of the Company Non-Controlling Interests	2,787	1,928	(709)	3,48.
Other Comprehensive Income/ (Loss) attributable to:				
Owners of the Company	159	1,396	891	4,78
Non-Controlling Interests				
Total Comprehensive Income/ (Loss) attributable to:	2016	2 224	102	0.20
Owners of the Company Non-Controlling Interests	2,946	3,324	182	8,26
Total Comprehensive Income/ (Loss) attributable to Owners of the Company from:				
Continuing Operations	3,413	3,341	242	9,91
Discontinued Operations	(467)	(17)	(60)	(1,64)
Paid-up Equity Share Capital (Net of Treasury Shares) (Face value ₹ 1/- per share)	223	222	222	22
Other Equity Farnings Per Share:				66,31
Earnings Per Share: Basic - Continuing Operations (₹)	14.63	8.75	(2.56)	23.3
Diluted - Continuing Operations (₹)	14.61	8.74	(2.56)	23.2
Basic - Discontinued Operations (₹)	(2.10)	(0.08)	(0.63)	(7.64
Diluted - Discontinued Operations (₹)	(2.10)	(0.08)	(0.63)	(7.64
Basic - Continuing and Discontinued Operations (₹)	12.53	8.67	(3.19)	15.6



		(₹ in Cro		
Particulars			Year ended	
	30/06/2021 (Unaudited)	31/03/2021 (Unaudited)	30/06/2020 (Unaudited)	31/03/2021 (Audited)
. Segment Revenue				
(a) Novelis	28,428	26,578	18,407	91,13
(b) Aluminium	6,267	5,969	4,436	20,49
(c) Copper	7,094	8,508	3,031	22,44
(d) All Other Segments	83	69	49	23
	41,872	41,124	25,923	134,30
Adjustment on account of different accounting policies for Novelis Segment	(492)	(605)	(637)	(2,28
Intersegment Revenue	(22)	(12)	(3)	(2
Total Revenue from Operations	41,358	40,507	25,283	131,98
. Segment Results	- 2 - 2 - 3		-	
(a) Novelis *	4,090	3,705	1,919	12,72
(b) Aluminium (Refer Note 6)	2,352	1,820	973	5,44
(c) Copper (Refer Note 6)	261	322	66	86
(d) All Other Segments	(6)	13	1	2
Total Segment Results	6,697	5,860	2,959	19,06
Adjustment on account of different accounting policies for Novelis Segment	37	26	71	55
Unallocable Income/ (Expense) (Net) (Refer Note 6)	56	(41)	(671)	(72
	6,790	5,845	2,359	18,89
Finance Cost	(820)	(903)	(992)	(3,73
Depreciation and Amortisation Expense	(1,645)	(1,721)	(1,544)	(6,62
Impairment (Loss)/ Reversal of Non Financial Assets (Net)	(4)	(1)	(7)	(13
Share in Profit/ (Loss) in Equity Accounted Investments (Net of Tax)	2	*	3	
Exceptional Income / (Expenses) (Net) (Refer Note 5) *	230	34	(419)	(49
Profit/ (Loss) before Tax from Continuing Operations	4,553	3,254	(600)	7,90
Profit/ (Loss) before Tax from Discontinued Operations (Refer Note 4)	(469)	(15)	(188)	(2,06
Profit/ (Loss) before Tax from Continuing and Discontinued Operations	4,084	3,239	(788)	5,83
Segment Assets				
(a) Novelis	100,938	94,141	91,221	94,14
(b) Aluminium	49,202	48,430	49,317	48,43
(c) Copper	17,299	14,982	11,097	14,98
(d) All Other Segments	595	486	392	48
	168,034	158,039	152,027	158,03
Adjustment on account of different accounting policies for Novelis Segment	12,890	12,565	15,993	12,56
Assets of Discontinued Operations	100	107	7,871	10
Corporate/ Unallocable Assets	17,467	18,988	13,482	18,98
Total Assets	198,491	189,699	189,373	189,69
Segment Liabilities				
(a) Novelis	41,416	36,733	30,419	36,73
(b) Aluminium	7,418	6,565	4,987	6,56
(c) Copper	6,468	8,091	3,654	8,09
(d) All Other Segments	205	156	143	15
	55,507	51,545	39,203	51,54
Adjustment on account of different accounting policies for Novelis Segment	1,755	1,516	1,808	1,51
Liabilities of Discontinued Operations	106	119	2,247	11
Corporate/ Unallocable Liabilities (including Borrowings)	71,661	69,976	87,551	69,97
Total Liabilities	129,029	123,156	130,809	123,15

^{*} Exceptional Income / (Expenses) for Q1FY22, exclude ₹ 346 crore (net of litigation cost of ₹ 9 crore) which represents the principal portion on PIS and COFINS related tax credit income as it is included in the results of Novelis segment.



Notes:

- 1. These consolidated financial results of the Group have been reviewed by the Audit Committee and approved by the Board of Directors of the Company in their meeting held on August 6, 2021.
- During the quarter, the Company has allotted 259,797 (includes 43,435 shares allotted through Hindalco Employee Welfare Trust) equity shares of ₹ 1/- each to the option grantees pursuant to the exercise of options under the Employees Stock Option Schemes.
- (a) In May 2021, the Zhenjiang Term Loans of ₹959 crore (\$ 129 million) which was due for repayment in May 2024 were prepaid
 in full. As a result of this transaction, a gain on extinguishment of ₹15 crore (\$ 2 million) has been recorded in "Other Income".
 - (b) In April 2021, the Bank of Tokyo Mitsubishi Term Loans of ₹ 460 crore (₹ 293 crore was due on March 31, 2022 and ₹ 167 crore was due on June 30, 2022) were prepaid in full. This prepayment of Term Loans resulted into a loss on extinguishment of debt of ₹ 2 crore included in "Finance cost".
- 4. (a) On September 30, 2020, the Group has completed the sale of its assets at Duffel, Belgium to ALVANCE, the international aluminum business of the GFG Alliance at a consideration of ₹ 2,675 crore (€ 310 million). At the transaction date, the Group has received ₹ 1,812 crore (€ 210 million) in cash and an amount of ₹ 863 crore (€ 100 million) was recorded as contingent consideration subject to the results of a binding arbitration proceeding and measured at fair value at each reporting date.

As of June 30, 2021, the Group marked above contingent consideration having a carrying value of $\stackrel{?}{_{\sim}}$ 847 crore ($\stackrel{?}{_{\sim}}$ 96 million) to an estimated fair value of $\stackrel{?}{_{\sim}}$ 397 crore ($\stackrel{?}{_{\sim}}$ 45 million), resulting in a loss of $\stackrel{?}{_{\sim}}$ 450 crore ($\stackrel{?}{_{\sim}}$ 51 million). In addition, the Group incurred $\stackrel{?}{_{\sim}}$ 19 crore ($\stackrel{?}{_{\sim}}$ 2 million) towards additional costs primarily relating to legal expenses. The total loss of $\stackrel{?}{_{\sim}}$ 469 crore is recorded as 'Profit/ Loss for the Period from Discontinued Operations' in the consolidated financial results for the quarter.

(b) The results for the Discontinued Operations are as below:

	₹ Crore
Particulars	Q1 FY22
Expenses	469
Loss before Income Tax	469
Income Tax Expense/ (Benefit)	(2)
Loss after Tax from Discontinued Operations	467

5. Exceptional Income / (Expenses) during the quarter ended June 30, 2021, consists of the following:

	₹ Crore
Particulars	Q1 FY22
Recognition of benefit received as a result of multiple favourable rulings from the Brazilian Supreme Court that recognized the right to exclude certain taxes related to Program for Social Integration (PIS) And Contribution for the Financing of Social Security (COFINS) on gross methodology for the years 2009 to 2017, net of litigation cost. (Principal ₹ 355 crore (\$ 48 million); Interest ₹ 212 crore (\$ 29 million); Litigation cost ₹ (9) crore (\$ 1 million)).	558
Reversal of Employee severance cost pursuant to restructuring program in a manufacturing unit in Novelis, Germany.	18
Total	576

6. During the quarter ended June 30, 2021, in line with the changes in the internal structure for reporting financial information to the entity's chief operating decision maker (CODM), the Group has changed its segment disclosure related to segment results for Aluminium and Copper segments in the consolidated financial results as per Ind AS 108 "Operating Segments". Corporate expenses and certain other items of income/expenses like (gain)/loss on disposals of property, plant and equipment (PPE), restructuring expenses, etc., which were previously included as a part of segment results of Aluminium and Copper segments are now excluded from segment results of these segments as these are not considered to be directly related to operations of Aluminium and Copper segments. There is no change in the measure of performance with respect to 'Novelis Segment' and 'All Other Segments'. The corresponding segment information of previous periods has been restated accordingly.

My.



Due to above, segment results for "Aluminium Segment" and "Copper Segment" have increased with corresponding change in "Unailocable income/ (Expense) (Net)" as under:

Particulars				Crore
AL III	Q1 FY22	Q4 FY21	Q1 FY21	FY2:
Aluminium Segment	142	210	117	586
Copper Segment	39	53	29	
Unaliocable income/ (Expense) (Net)	1000			153
, interior (inc.)	(181)	(263)	(146)	(739)

- Consolidated results of the Group and results of Novells segment for the quarter ended June 30, 2021 is not comparable with the
 corresponding previous period ended June 30, 2020 as the same include results of Aleris for the period April 14, 2020 through
 June 30, 2020.
- 8. On July 26, 2021, Novelis has offered 3.25% Senior Notes (maturing in 2026) of ₹ 5,577 crore (\$ 750 million) and 3.875% Senior Notes (maturing in 2031) of ₹ 5,577 crore (\$ 750 million) for subscription. This offer is expected to close on August 11, 2021. Novelis intends to use the net proceeds from the offering, together with cash on hand, to (I) fund the redemption of all of its outstanding 5.875% Senior Notes (maturing in 2026) (the "Existing 2026 Notes"), plus the redemption premium and accrued and unpaid interest and (II) pay certain fees and expenses in connection with the above transactions.

in connection with the offering, Novelis has delivered a notice on July 26, 2021 for conditional redemption of all of the Existing 2026 Notes pursuant to the indenture dated September 14, 2016. This redemption is subject to and conditioned upon the completion of the offering on terms and conditions satisfactory to Novelis yielding net proceeds, together with up to ₹ 1,115 crore (\$ 150 million) of cash on hand. The Group is still evaluating the financial and accounting impacts of this transaction.

- The figures of the quarter ended March 31, 2021 are balancing figures between audited figures in respect of the full financial year and the published year to date figures up to the December 31, 2020.
- 10. Figures of previous periods have been regrouped/ reclassified wherever necessary to conform to current period classification.

By and on behalf of the Board

Place: Mumbel Dated: August 6, 2021

Satish Pal Managing Director



HINDALCO INDUSTRIES LIMITED

Regd. Office: Ahura Centre, 1st Floor, B-Wing, Mahakali Caves Road, Andheri (East), Mumbai 400093

Website: www.hindalco.com, Email: hindalco@adityabirla.com, Corporate Identity No. L27020MH1958PLC011238

		(* in	Crore, except ot	ilei wise stater
		Year ended		
Particulars	30/06/2021 (Unaudited)	31/03/2021 (Unaudited) (Refer Note 5)	30/06/2020 (Unaudited)	31/03/2021 (Audited)
Income				
Revenue from Operations	13,298	14,412	7,420	42,701
Other Income	101	53	246	650
Total income	13,399	14,465	7,666	43,351
Expenses			-	
Cost of Materials Consumed	7,637	9,590	4,541	27,324
Trade Purchases	257	41	189	1,098
Change in Inventories of Finished Goods, Work-in-Progress and Stock-in-Trade	(245)	(77)	(356)	(1,821
Employee Benefits Expense	488	502	461	1,844
Power and Fuel	1,520	1,484	1,263	5,668
Finance Cost	347	331	425	1,469
Depreciation and Amortization Expense	442	442	425	1,708
Impairment Loss on Non-Current Assets	=	454	7	140
Impairment Loss/ (Reversal) on Financial Assets (Net)	2	(1)	(6)	(7
Other Expenses	1,543	1,386	748	4,361
Total Expenses	11,991	13,698	7,697	41,784
Profit/ (Loss) before Exceptional Items and Tax	1,408	767	(31)	1,567
Exceptional Income/ (Expenses) (Net)		23	(35)	7
Profit/(Loss) before Tax	1,408	790	(66)	1,574
Tax Expenses:				
Current Tax Expense	251	137		283
Deferred Tax Expense/ (Benefit)	247	158	(26)	298
Profit/ (Loss) for the Period	910	495	(40)	993
Other Comprehensive Income/ (Loss)				
tems that will not be reclassified to Statement of Profit and Loss			N 70 N	
Remeasurement of Defined Benefit Obligation	5	22	(20)	57
Change in Fair Value of Equity Instruments Designated as FVTOCI	276	1,982	1,015	4,351
ncome Tax effect	(26)	(8)	7	(20
tems that will be reclassified to Statement of Profit and Loss				
Change in Fair Value of Debt Instruments Designated as FVTOCI		(13)	2	(9
Effective Portion of Cash Flow Hedges	(830)	(588)	146	(757
Cost of Hedging Reserve	(26)	38	(174)	(168
ncome Tax effect	299	197	9	326
Other Comprehensive Income/ (Loss) for the period	(302)	1,630	985	3,780
Total Comprehensive Income/ (Loss) for the period	608	2,125	945	4,773
Paid-up Equity Share Capital (Net of Treasury Shares) (Face value of ₹ 1/- per share) Other Equity	223	222	222	222 49,842
Earnings Per Share:				
Basic (₹)	4.09	2.22	(0.18)	4.46
Diluted (₹)	4.09	2.22	(0.18)	4.46



Notes:

- The standalone financial results of the Company have been reviewed by the Audit Committee and approved by the Board of Directors of the Company in their meeting held on August 6, 2021.
- During the quarter, the Company has allotted 259,797 (includes 43,435 shares allotted through Hindalco Employee Welfare Trust)
 equity shares of ₹ 1/- each to the option grantees pursuant to the exercise of options under the Employees Stock Option Schemes.
- 3. In April 2021, the Bank of Tokyo Mitsubishi Term Loans of ₹ 460 crore (₹ 293 crore was due on March 31, 2022 and ₹ 167 crore was due on June 30, 2022) were prepald in full. This prepayment of Term Loans resulted into a loss on extinguishment of debt of ₹ 2 crore included in "Finance cost".
- Since the segment information as per Ind AS 108-Operating Segments is provided on the basis of consolidated financial results, the same is not provided separately for the standalone financial results.
- The figures of the quarter ended March 31, 2021 are balancing figures between audited figures in respect of the full financial year and the published year to date figures up to the December 31, 2020.
- 6. Figures of previous periods have been regrouped/ reclassified wherever necessary to conform to current period classification.

By and on behalf of the Board

Place: Mumbal Dated: August 6, 2021

Satish Pal Managing Director

М.